INDOOR > CONTROLLED LIGHT > TRAIL PLAFONE





FEATURES

Intended Use:	Interior
Installation:	Ceiling Mounting
Body/Structure:	Body made of extruded aluminum - Heads made of thermoplastic material
Painting:	Interior polyester powder coating
Finish:	White
Reflector/Optics:	LED lens in methacrylate
Glass/Screen:	Polycarbonate reflector for LED
Driver:	Integrated driver for LED, 500mA dc stabilized output

TECHNICAL DATA

Tension:	220-240V 50/60Hz
Beam:	Symmetrical diffusing 25x35°
Current:	500mA
Insulation class:	1
Weight:	2.15 kg
IP grade:	20
Glow wire:	650 °C
Lamp included:	Yes
LED type:	Power LED
Overall power:	21 W
Appliance flow:	1519 lm
Nominal duration:	50.000 ore L80 B20
Color temperature:	4000 K
Color rendering index:	>90
Color consistency:	3 SDCM

LIGHT SOURCE: 4 x LED 4.50W 470Im




















NOTES

On request: Kit Bend Micro with driver to be installed on the fittings ends (n.2 spot maximum for fitting)

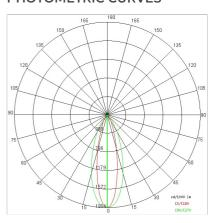


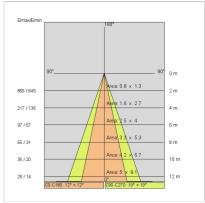
INDOOR > CONTROLLED LIGHT > TRAIL PLAFONE

TECHNICAL DRAWING



PHOTOMETRIC CURVES





ACCESSORIES

Adapter for 3-phase track (already mounted on the device)



3193



wall mount kit

COMPANY

Side Spa has always been a benchmark in the manufacturing industry for its constant focus on product quality, assembly and sustainability of its items. The company is distinguished by its dedication to offering customers the highest quality products that meet needs and exceed expectations.

Side Spa pays the utmost attention to the quality of its products. Each stage of production undergoes rigorous quality control to ensure that only first-class items reach the market. By using high-quality materials and adopting state-of-the-art manufacturing processes, the company is able to offer products that stand the test of time and maintain their performance over the years. Quality is a top priority for Side Spa, which strives to meet the highest standards of excellence.

