
3350-KT-LBC-D9



INDOOR > WALL - CEILING - SUSPENSION > LINE



FEATURES

Interior
Suspension fixing
Suspension system with steel rope(s) L=3100 mm and micrometric adjustment
Painted extruded aluminum frame
Polyester powder coating
White
Opal polycarbonate screen,
Integrated

TECHNICAL DATA

Tension:	220/240V
Beam:	Direct 45°
Current:	500mA
Insulation class:	1
Weight:	3.00 kg
IP grade:	20
Glow wire:	650 °C
Lamp included:	Yes
Overall power:	25.8 W
Appliance flow:	1754 lm
Nominal duration:	50.000 (h) L80 B20
Color temperature:	3000 K
Color rendering index:	>90
Color consistency:	3 SDCM

LIGHT SOURCE: 1 x LED 14.20W 1750lm LIGHT SOURCE: 1 x LED 8.60W 1248lm













NOTES

I:840mm
Optional: Fabric power cord in two different colors: cod.643000 (WHITE) cod.613750 (BLACK)
On request:



LINE

3350-KT-LBC-D9

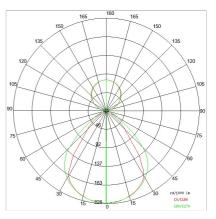


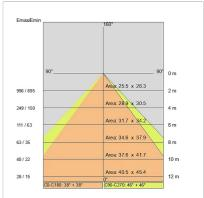
INDOOR > WALL - CEILING - SUSPENSION > LINE

TECHNICAL DRAWING



PHOTOMETRIC CURVES





ACCESSORIES



Rosette for suspension

699907 BR KIT suspe

980052 NE

KIT suspension cable clamp (rosette)

COMPANY

Side Spa has always been a benchmark in the manufacturing industry for its constant focus on product quality, assembly and sustainability of its items. The company is distinguished by its dedication to offering customers the highest quality products that meet needs and exceed expectations.

Side Spa pays the utmost attention to the quality of its products. Each stage of production undergoes rigorous quality control to ensure that only first-class items reach the market. By using high-quality materials and adopting state-of-the-art manufacturing processes, the company is able to offer products that stand the test of time and maintain their performance over the years. Quality is a top priority for Side Spa, which strives to meet the highest standards of excellence.

