DROP 30S XL - Suspension D2235-LBC-40S



INDOOR > WALL - CEILING - SUSPENSION > DROP 30S



FEATURES

Intended Use:	Interior
Installation:	Suspension
Fixing:	Suspension system by supply cable 2x0.75mm2 - L = 2000mm
Body/Structure:	Extruded aluminum body
Painting:	Interior polyester powder coating
Finish:	Black
Reflector/Optics:	99.8% pure aluminum reflector
Driver:	Integrated driver for LED, 500mA dc stabilized output

TECHNICAL DATA

220-240V 50/60Hz
Symmetrical diffusing 40°
500mA
2
1.37 kg
20
650 ℃
Yes
COB LED
20 W
2141 lm
50.000(h)L90 B20
3000 K
> 90
3 SDCM

LIGHT SOURCE: 1 x LED 17.00W 2345Im



NOTES H= 300 mm Optional: Fabric power cord in two different colors: cod.643000 (WHITE) cod.613750 (BLACK)

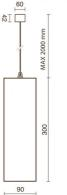


DROP 30S XL - Suspension D2235-LBC-40S

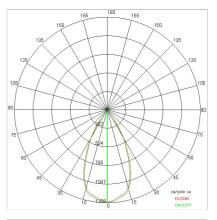


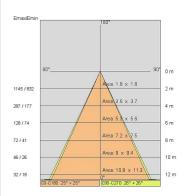
INDOOR > WALL - CEILING - SUSPENSION > DROP 30S

TECHNICAL DRAWING



PHOTOMETRIC CURVES





COMPANY

Side Spa has always been a benchmark in the manufacturing industry for its constant focus on product quality, assembly and sustainability of its items. The company is distinguished by its dedication to offering customers the highest quality products that meet needs and exceed expectations.

Side Spa pays the utmost attention to the quality of its products. Each stage of production undergoes rigorous quality control to ensure that only first-class items reach the market. By using highquality materials and adopting state-of-the-art manufacturing processes, the company is able to offer products that stand the test of time and maintain their performance over the years. Quality is a top priority for Side Spa, which strives to meet the highest standards of excellence.

